

## **Title: Fire Test Results**

# Product: 1" Poly Max - White

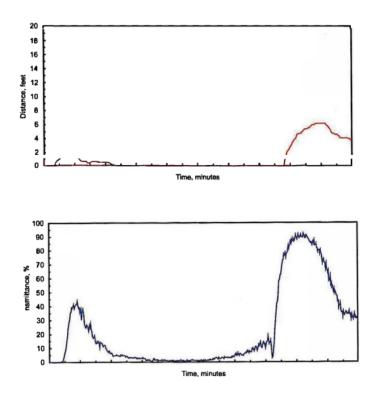
Application: Wall or Ceiling

Testing Standard: ASTM E84

Test Date: 10/20/2011

Why this test: TThis test evaluates products surface burning characteristics. Products are rated on the distance a flame travels across the product as well as the amount of smoke that is created during the exposure to fire.

Test Result Summary: Class A, Flame Spread: 15; Smoke Developed: 250



Test ID: 4228-3804

ASI TEST RESULT DISCLAIMER

ASI makes every effort to ensure the accuracy and reliability of the information provided. Laboratory testing is conducted by independent testing organizations. ASI does not guarantee that field tests or independent tests will not vary.

© 2018 ASI



# COMMERCIAL TESTING COMPANY

1215 South Hamilton Street • Dalton, GA 30720 Telephone (706) 278–3935 • Facsimile (706) 278–3936

#### Standard Method of Test for Surface Burning Characteristics of Building Materials

## ASTM E 84-11a

## 1-inch Synthetic Fiber - White

Report Number 11-10119

Test Number 4228-3804 October 20, 2011

Acoustical Surfaces, Inc. Chaska, Minnesota

**Commercial Testing Company** 

levene yochn

(Authorized Signature)

This report is provided for the exclusive use of t e client to whom it is addressed. It may be used in its entirety to gain product acceptance from duly constituted authorities. The test results presented in this report apply only to the samples tested and are not necessarily indicative of apparent identical or similar materials. Sample selection and identification were provided by the client. A sampling plan, if described in the referenced test procedure, was not necessarily followed. This report, or the name of Commercial Testin Com an , shall not be used under an circumstance in advertisin to the eneral ublic.

TESTED TO BE SURE® Since 1974

#### INTRODUCTION

This report is a presentation of results of a surface flammability test on a material submitted by Acoustical Surfaces, Inc., Chaska, Minnesota.

The test was conducted in accordance with the ASTM International fire test response standard E 84–11a, *Surface Burning Characteristics of Building Materials*, sometimes referred to as the Steiner tunnel test. This test is applicable to exposed surfaces such as walls and ceilings. The test is conducted with the specimen in the ceiling position with the surface to be evaluated exposed face down to the ignition source. The ASTM E 84 test method is the technical equivalent of NFPA No. 255 and UL No. 723.

This standard is used to measure and describe the response of materials, products, or assemblies to heat and flame under controlled conditions, but does not by itself incorporate all factors required for fire-hazard or fire-risk assessment of materials, products, or assemblies under actual fire conditions.

#### PURPOSE

The purpose of the test is to provide only the comparative measurements of surface flame spread and smoke development of materials with that of select grade red oak and fiber-reinforced cement board, Grade II, under specific fire exposure conditions. The test exposes a nominal 24-foot long by 20-inch wide test specimen to a controlled air flow and flaming fire adjusted to spread the flame along the entire length of a red oak specimen in 5.50 minutes. During the 10-minute test duration, flamespread over the specimen surface and density of the resulting smoke are measured and recorded. Test results are calculated relative to red oak, which has an arbitrary rating of 100, and fiber-reinforced cement board, Grade II, which has a rating of 0.

The test results are expressed as Flame Spread Index and Smoke Developed Index. The Flame Spread Index is defined in ASTM E 176 as "a number or classification indicating a comparative measure derived from observations made during the progress of the boundary of a zone of flame under defined test conditions." The Smoke Developed Index, a term specific to ASTM E 84, is defined as "a number or classification indicating a comparative measure derived from smoke obscuration data collected during the test for surface burning characteristics." There is not necessarily a relationship between the two measurements.

The method does not provide for measurement of heat transmission through the surface tested, the effect of aggravated flame spread behavior of an assembly resulting from the proximity of combustible walls and ceilings, or classifying a material as noncombustible solely by means of a Flame Spread Index.

The zero reference and other parameters critical to furnace operation are verified on the day of the test by conducting a 10-minute test using 1/4-inch fiber-reinforced cement board, Grade II. Periodic tests using NOFMA certified 23/32-inch select grade red oak flooring provide data for the 100 reference.

#### **TEST SAMPLE**

The test sample, selected by the client, was identified as **1-inch Synthetic Fiber – White**, acoustical panels. Six test panels, each measuring two feet wide by four feet in length, were received. They were physically self-supporting and required no additional sample preparation. The panels were transferred to storage racks and conditioned to equilibrium in an atmosphere with the temperature maintained at 71  $\pm$  2°F and the relative humidity at 50  $\pm$  5 percent. For testing, the panels were placed end-to-end on the ledges of the tunnel furnace to make up the necessary 24-foot test sample and the test conducted with no auxiliary support mechanism.

#### **TEST RESULTS**

The test results, calculated on the basis of observed flame propagation and the integrated area under the recorded smoke density curve, are presented below. The Flame Spread Index obtained in E 84 is rounded to the nearest number divisible by five. Smoke Developed Indices are rounded to the nearest number divisible by five unless the Index is greater than 200. In that case, the Smoke Developed Index is rounded



to the nearest 50 points. The flame spread and smoke development data are presented graphically at the end of this report.

Test Specimen	Flame Spread Index	Smoke Developed Index
Fiber-Reinforced Cement Board, Grade II	0	0
Red Oak Flooring	100	100
1-inch Synthetic Fiber – White	15	250

## **Observations**

Specimen ignition over the burners occurred at 0.25 minute. Surface flame spread was observed to a maximum distance of 6.03 feet beyond the zero point at 8.92 minutes. The maximum temperature recorded during the test was 656°F. For information purposes, the actual (unrounded) Flame Spread and Smoke Developed Indices were 13.4 and 229.7 respectively.

## CLASSIFICATION

The Flame Spread Index and Smoke Developed Index values obtained by ASTM E 84 tests are frequently used by code officials and regulatory agencies in the acceptance of interior finish materials for various applications. The most widely accepted classification system is described in the National Fire Protection Association publication NFPA 101 *Life Safety Code*, where:

Class A	0 – 25 Flame Spread Index	0 – 450 Smoke Developed Index
Class B	26 – 75 Flame Spread Index	0 – 450 Smoke Developed Index
Class C	76 – 200 Flame Spread Index	0 – 450 Smoke Developed Index

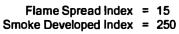
Class A, B, and C correspond to Type I, II, and III respectively in other codes. They do not preclude a material being otherwise classified by the authority of jurisdiction.

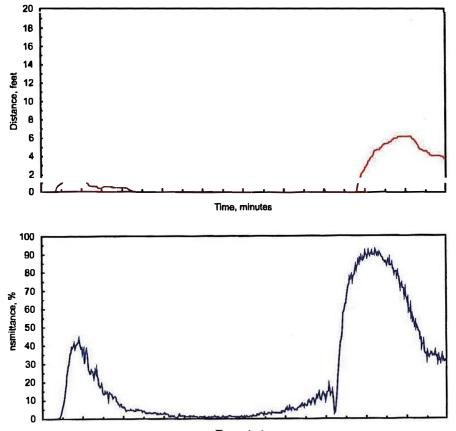
## ASTM E 84 TEST DATA

Client: Acoustical Surfaces, Inc. Test Number: 4228-3804 Material Tested: 1-inch Synthetic Fiber - White Date: October 20, 2011

**Test Results:** 

Time to Ignition = 00.25 minutes Maximum Flamespread Distance = 06.03 feet Time to Maximum Spread = 08.92 minutes





Time, minutes

Page 4 of 4